

Wireless Repeater

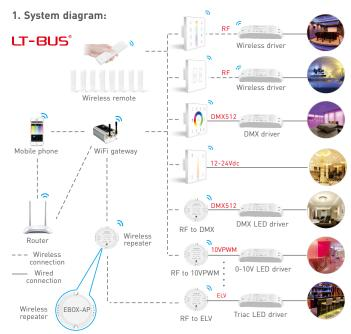
Model: EBOX-AP











EBOX-AP wireless repeater applies LT-BUS wireless communication protocol for wireless signal

extension, it is not necessary to pair via its factory default setting, greatly ensures its stability and wide controlling area among LT-BUS wireless communication devices, removing the complex cabling procedure, to make it become more easier for new or retrofit installations.

2. Technical Specs:

EBOX-AP Wireless Repeater

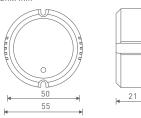
Input Voltage: 5~24Vdc Dimensions: L55×W55×H21(mm) Wireless Distance: 30m (eve to eve) Package Size: L65×W65×H26(mm)

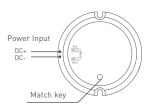
Wireless Signal: RF 2.4GHz Weight(G.W.): 70a

Working Temp.: -30℃~55℃

3. Product Size: 4. Terminals:

Unit: mm





www.ltech-led.com

LTECH

EBOX-AP Wireless Repeater

5. Learning Method:

5.1 Interlayer diagram

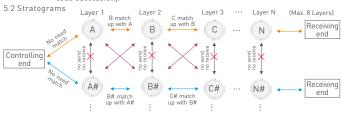
The repeater leaves the factory by default and can be used without learning, but only single-layer communication (the default is layer 1). For long transmission distance, a multi-level learning (up to 8 layers) is required. For example:



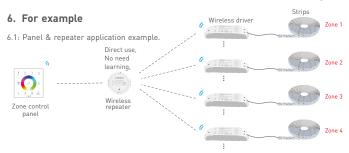
Interlayer learning method (e.g.: B match up with A)

Long press the match key of B repeater for about 3 seconds until the internal indicator light flashes, and press A's match key within 10 seconds. At this time, B repeater's indicator lights keep on after flash 3 times, match successfully. The other layers learn the same way.

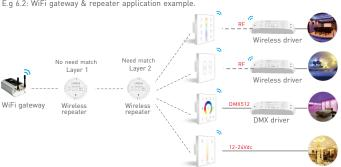
Clear ID code: Long press "match key" for 6s, the indicator light flicker 5 times slowly, clear code successfully.



A repeater between adjacent layers can form a network communication.



E.g 6.2: WiFi gateway & repeater application example.



5

