



Μ1



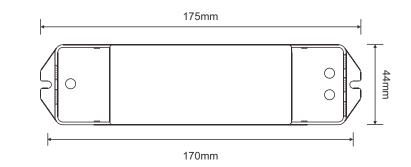
M series LED controller is compatible with 8 kinds remotes of different function (patent technology) . which means using one receiver could experience single color/CT dimming, RGB/RGBW adjustment to meet customers' different lighting requirements. With the RF remote, speed/brightness adjustment. customise color and lighting changing modes selection could all be achieved

#### 1. Parameter:

Remote(DIM):	
Model:	M1
Working Voltage:	3Vdc (battery CR2032)
Working Frequency:	433.92MHz
Remote Distance:	30m
Working Temp .:	-30°C~55°C
Weight(N.W.):	42g

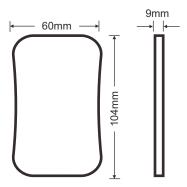
Model:	M4-5A
Input Voltage:	12~24Vdc
Current Load:	5A×4CH Max 20A
Max Output Power:	(060W~120W)×4CH
Protection:	Short circuit/Over-load
Working Temp .:	-30°C~55°C
Weight(N.W.):	125g

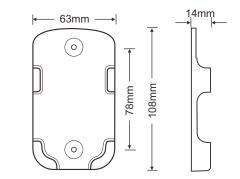
2. Product Size:





Receiver





Remote

Remote-holder

# LTECH

### 3. The Learning ID Method of Remote Control:

Remote control has been matched to the receiver before leave factory, if deleted accidentally, you can learn ID as follow.

Learning ID: Short press ID learning button on the M4-5A receiver, the running light is on, then press any key on the M1 remote control, the running light flashes several times, activated.

Cancel ID: Long press ID learning button on the M4-5A receiver for 5 seconds.

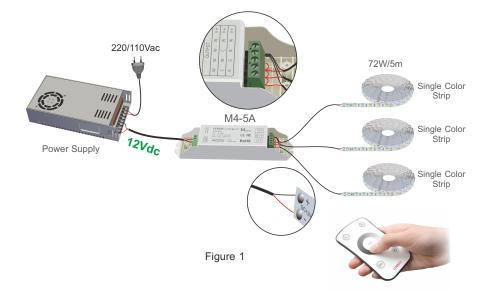
Attn: one receiver can be matched with max 10 same or different kinds remote.

## 4. Operating Instruction for Receiver:

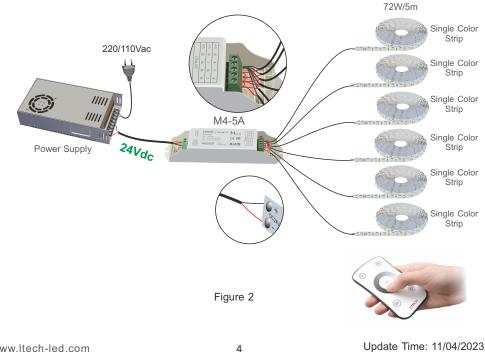


## 6. Wiring Diagram:

E.g. 1: Connected 12V lamp, loads 0~240W(12V).



#### E.g. 2: Connected 24V lamp, loads 0~480W(24V).



5. Operating Instruction for Remote Control:

