











LED RGBW Controller

Parameter:

RGBW Receiver:

• Model: M4-3A

• Power Input: 12~24Vdc

• Max Current Load: 3Ax4CH Max 12A

• Max Output Power: [0~36...72W]x4CH

• Working Temp.: -30°C~55°C

Dimensions: L125xW33xH20(mm)

Weight(N.W.): 60q

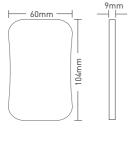
RGBW Remote:

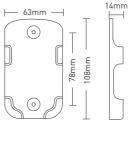
- Model: M4/M8
- Working Voltage: 3Vdc (battery CR2032)
- · Working Frequency: 433.92MHz
- Remote Distance: 40m~50m
- Working Temp.: -30°C~55°C
- Remote Dimensions: L104xW58xH9(mm)
- Remote Weight(N.W.): 42g

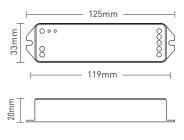


Wall-mounted

Dimensions:







Remote

Remote Holder

Receiver

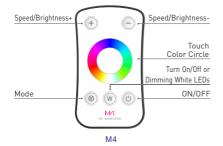
Package:

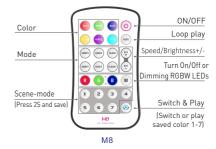


Blister package



Operating Instruction for Remote:





M4 Changing Mode Table

No.	Mode	No.	Mode
1	Static Red	7	Static White
2	Static Green	8	RGB Skipping
3	Static Blue	9	7 Colors Skipping
4	Static Yellow	10	RGB Color Smooth
5	Static Purple	11	Full-color Smooth
6	Static Cyan	12	Static Black

The Learning ID Method:

Remote has been matched to the receiver before leave factory, if deleted accidentally, you can learn ID as follow.

Learning ID: Short Press "ID learning button" on the M4-3A receiver, the running light is on, then press any key on M4/M8 remote, the running light flashes several times, activated.

Canceling ID: Press "ID learning button" on the M4-3A receiver for 5 seconds.

Operating Instruction for Receiver:



Wiring Diagram:



www.ltech-led.com 2